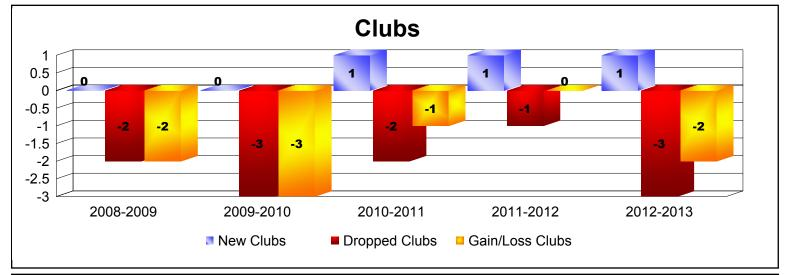
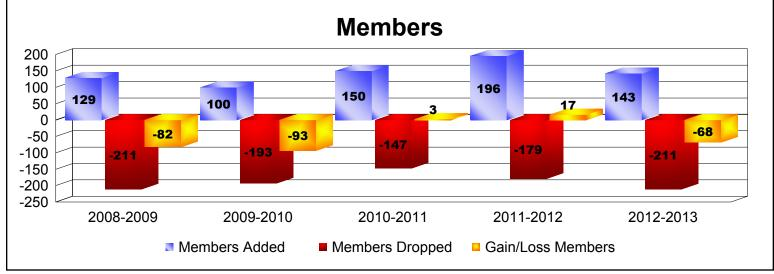
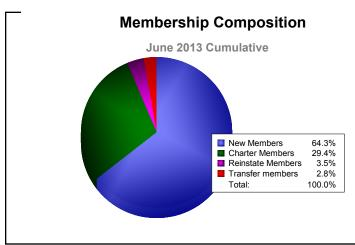
District 8 S

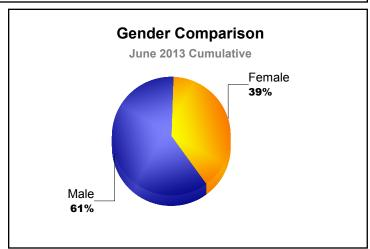
As of June 2013 Cumulative

Year	New Clubs	Dropped Clubs	Gain/ Loss Clubs	New Members	Charter Members	Reinstate Members	Transfer Members	Total Member Added	Total Members Dropped	Gain/ Loss Members
2008-2009	0	-2	-2	102	9	10	8	129	-211	-82
2009-2010	0	-3	-3	88	0	4	8	100	-193	-93
2010-2011	1	-2	-1	67	62	7	14	150	-147	3
2011-2012	1	-1	0	125	58	2	11	196	-179	17
2012-2013	1	-3	-2	92	42	5	4	143	-211	-68
Average	1	-2	-2	95	34	6	9	144	-188	-45









MBR0065 Page 1 of 1 9/12/2013 11:21:24AM